THE SEED PUBLIC CHARTER SCHOOL OF WASHINGTON, D.C.

THE WEEKLY

FALCON

for the week of 1/7/2024

CELLPHONE POLICY IN EFFECT MONDAY, 1/8/2024

Falcon Families,

Thank you in advance for partnering with us as we vigorously enforce our cellphone policy. All scholars are expected to turn in their cell phones before leaving their dormitories. In the event that they bring their cell phone to the academic building, they will be asked to turn it in to a teacher, dean, or administrator. If they refuse to comply, there will be a call home. If students continue to refuse to turn over their phones, they will be sent home.

We appreciate your partnership as we work to prepare our scholars for an abundance of successes as they journey to and through the collegiate chapter.

Upcoming Events

- 1/7/2024: Check-in, 7-8:30 p.m.
- 1/15/2024: Dr. Martin Luther King, Jr. Day School Closed
- 1/26/2024: End of Quarter 2

Click here to download the revised <u>School Calendar</u>.

FAFSA NIGHT

Please join us for a parent meeting to discuss graduation, prom and senior class information with Mr. Harrod and the presentation on the Free Application for Federal Student Aid (FAFSA) from the College Success Department. You will have the opportunity to receive one-on-one assistance from the College Transition Success team and College Counseling staff with completing your FAFSA opening on December 31, 2023.

Items you will need for FAFSA Night

- Create FSAID before Parent/Student will have to create one.
- Social Security Number (SSN)
- Parent Social Security Number (for students filing dependent)
- Tax Records
- Income information & Child Support information

```
Read information on the FAFSA.
```

FAFSA® Application | Federal Student Aid



Let's Prepare for FAFSA & Information to complete senior year

Please join us for a Class of 2024 Parent Meeting to learn about information needed to finalize your scholar's senior year. We will also have a presentation on the *Free Application for Federal Student Aid (FAFSA)*. You will have an opportunity to receive assistance from our College Transition Success team and College Counseling staff with completing the FAFSA opening December 31, 2023.



Items you will need to complete the FAFSA

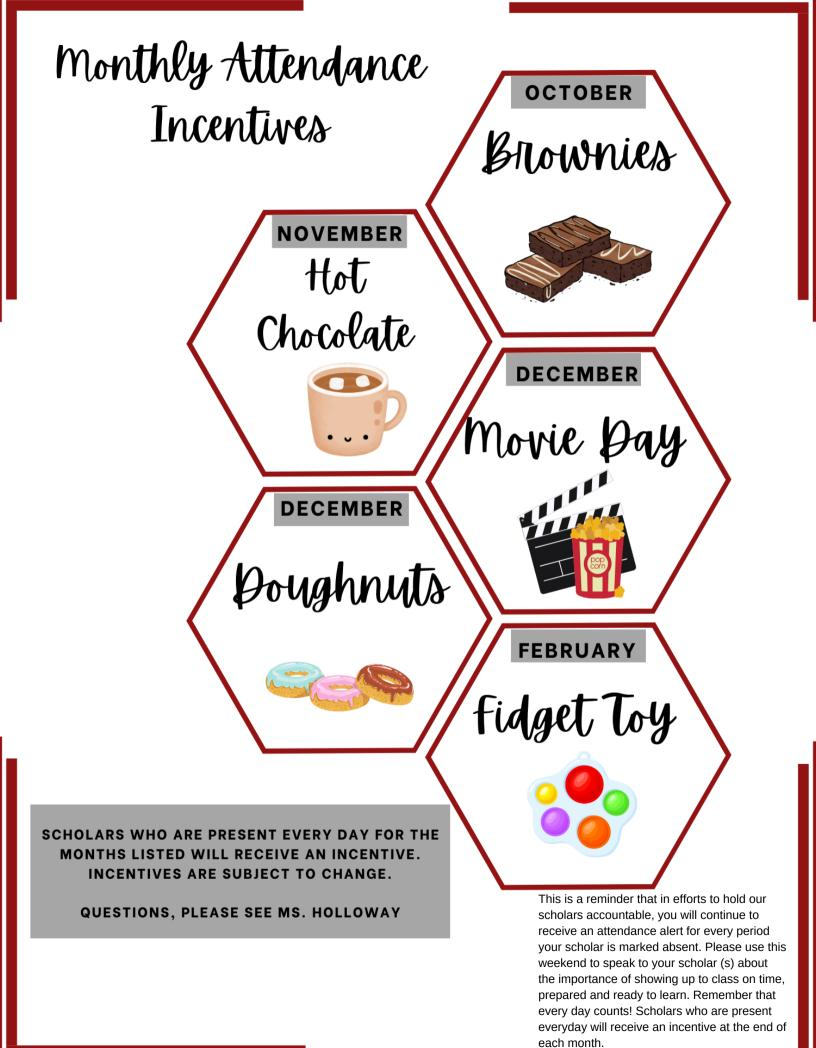
FSA ID (Try to complete before arriving)

Records of income

Social Security Number (SSN) Parents SSN if filing dependant

This session is mandatory for all seniors and encouraged for parents/guardians to attend. Please Register

http://studentaid.gov/h/apply-for-aid/fafsa



FULL UNIFORM COMPLIANCE EXPECTED

Please continue to check your scholar's luggage to ensure they have enough uniforms for the entire week. Also, remind your scholar that bonnets, ski masks, or any other headgear are to be left in the dormitory and not worn during the academic day.

UNIFORM POLICY

The SEED Uniform Policy

All SEED scholars are expected to be in the full appropriate SEED uniform throughout the academic day. The SEED uniform contributes to ensuring a safe and secure campus in addition to the overall sense of unity as a school community. It enhances the learning atmosphere, adds a sense of pride, and promotes respect for oneself and others. It also builds school and community spirit, and, more significantly, helps to maintain high academic standards and social-emotional development among scholars.

Scholars must check into school with the appropriate number of uniforms for the week and have appropriate clothing for the boarding program. Each week at check-in, student life staff will make every effort to ensure that scholars are properly outfitted for the week, although it is the responsibility of parents and scholars to come to campus fully prepared for the week ahead. In the event your child is not properly outfitted for the week, parents will be called and asked to bring appropriate uniforms and other clothing to campus by 7:00 a.m. the next morning.

Scholars will not be allowed off the residence hall floor without being in proper SEED uniform. If for some reason, scholars make it off the residence hall floor without the appropriate uniform item(s), parents should expect to receive a call regarding their child's uniform violation.

In the event that a scholar does not have the appropriate uniform at school, parents will be expected to bring their child all of the needed uniform pieces.

•	
SEED UNIFORM	
Shirts	 All school scholars must wear a burgundy polo shirt that bears the SEED DC logo. Shirts must be <u>tucked in at ALL times</u>. Seniors may wear the striped senior oxford
Pants/Skirts/Shorts	 Tan khaki uniform pants, skirts, shorts or jumpers (knee length only) must be worn throughout the school year. All tan khaki pants and shorts must have belt loops. Tan khaki uniform shorts may only be worn as a part of the fall uniform (August – Thanksgiving Break) and as a part of the spring uniform (Spring Break – June).
Belts	 Belts must be worn with pants, shorts or skirts with belt loops. Belt buckles must be plain and appropriate.
Head Gear	 Scholars cannot wear any of the following headgear: baseball caps, skull caps, doo-rags, head wraps, bonnets, hair curlers, scarves of any kind, or knitted caps. Scholars are permitted to wear any solid color headband
Outerwear	 Scholars may ONLY wear SEED uniform sweaters, sweatshirts and/or fleece jackets as sold at Risse Brothers, located at 9700 Martin Luther King Jr. Hwy B, Lanham, MD 20706. Scholars must wear <u>polo's</u> underneath ALL outerwear. Scholars are not allowed to wear hooded sweatshirts
Shoes	 Scholars can wear shoes of their choice with the exceptions listed below. Scholars may not wear high heel shoes or wedges (exceeding 1") flip-flops, sandals, slippers, or any other open-toed or heel out shoes.
Physical Education	 All scholars must change into athletic skid-free sneakers, a t-shirt, and athletic shorts (must be knee-length) and/or sweatpants.

+Scholars not in proper school uniform during the academic day will receive a disciplinary response from an administrator.

Clothing, jewelry, or appearances that are determined to be distracting to the learning environment will not be permitted.


Purchasing Uniforms

All SEED uniform items, with the exception of khaki belt loop pants and skirts, must be purchased from Risse Brothers. Khaki belt loop pants and skirts may be purchased from Old Navy, JCPenney, Parker Uniform, or other department stores.

*Should the parent/guardian need assistance purchasing, please contact the Office of Family & Community Engagement at (202) 248-3005.

ATHLETIC SCHEDULES







7 जिल्लाम् 🕤



12/5@PARKDALE - 5:30PM

12/7 @FRIENDSHIP TECH PREP - 5PM*

12/8 @EASTERN - 5:30PM 12/11 VS GLENELG - 4PM

12/12 @PAUL PCS - 4PM*

12/14 VS IDEA PCS - 4PM*

12/18 VS DCI PCS - 4PM*

12/19 VS DIGITAL PIONEERS - 5PM*

@SEED MB TBA 1/3

1/5 VS BOWIE - 4:30PM

1/9 @FRIENDSHIP COLLEGIATE - 4PM* 1/12@KIPP COLLEGE PREP - 4PM*

1/19 @WASHINGTON LATIN - 4PM*

1/25 VS KIPP LEGACY - 4PM*

SEED

@CESEAR CHAVEZ - 4:30PM 1/26

*LEAGUE GAME

FEEL

SEEI

CLASS OF 2024 ANNOUNCEMENTS

The SEED Foundation Scholarship



SCHOLARSHIP OVERVIEW

The SEED Foundation Scholarship Committee will award up to **21 scholarships for eligible high school juniors attending a school within the SEED network.** The scholarships are designed to help cover a portion of a SEED School student's unmet need for the cost of attendance at right fit college or university. Unmet need is defined as the difference between the total cost of attendance at a college or university and the student's final financial aid package. These awards are often referred to as *gap* scholarships. The scholarship will most likely NOT cover the entire difference.

Pending funding each year, recipients can renew the scholarship and receive funding for a total of four consecutive years. The maximum amount of the SEED Foundation Scholarship is determined annually in late spring.

ELIGIBILITY REQUIREMENTS

Applicants must be juniors graduating in June 2025 at The SEED School of Washington, D.C., The SEED School of Maryland, or The SEED School of Miami. Applicants who receive the award must immediately enroll the fall after their June 2025 graduation in a full-time undergraduate program at a right fit college or university. Recipients will need to meet additional requirements before receiving their scholarship (e.g. attend SGI, attend a summer scholarship meeting, provide financial aid award letter, account balance, etc.). Right fit colleges and universities are those that meet SEED's criteria for college fit and match.

APPLICATION and AWARD PROCESS

- Scholarship recipients are selected based on their application form, essays, and interview. Applicants
 will be notified about decisions in May 2024.
- Applicants that submit completed applications by the specified due dates will be eligible to move forward to the 2nd round interview. Applicants will be contacted by The SEED Foundation to arrange for a panel interview with The SEED Foundation Scholarship Committee.
- The SEED Foundation Scholarship application opens January 26, 2024. The application will close March 22, 2024. <u>NO LATE APPLICATIONS WILL BE ACCEPTED</u>. Listed below are directions to complete the process.
 - On January 26th, by 5:00pm, students will be emailed the link to The SEED Foundation Scholarship application. Students must submit ALL sections of the application with correct information by March 22nd, at 5:00pm, for their application to be considered complete.
 - Once students have successfully submitted their application, they will get an email, from The SEED Foundation Scholarship Committee, confirming their application has been received.

The SEED Foundation pmartin@seedfoundation.com 202-743-0518

CLASS OF 2024 ANNOUNCEMENTS

The SEED Foundation Scholarship



WHEN IS MY SEED FOUNDATION SCHOLARSHIP APPLICATION COMPLETE?

Submitting The SEED Foundation Scholarship application is **part one** of completing The SEED Foundation Scholarship.

The SEED Foundation Scholarship application sections are:

- 1. Personal Information
- 2. Photo (in professional dress)
- 3. Parent/Caregiver Information
- 4. Activities
- 5. Essay Response #1
- 6. Essay Response #2

THE SEED FOUNDATION SCHOLARSHIP ESSAY REQUIREMENTS

Please respond to both essays in your application submission.

Essay Response #1: Activities

Please respond to the following essay question in 250 - 300 words in a Microsoft Word document.

Referring to your activities list above, please choose one activity and explain how it has impacted your life.

Essay Response #2: Seed Experience Please respond thoughtfully to the following essay question in 500-600 words in a Microsoft Word document.

How has your experience at SEED played a role in making you an outstanding candidate for college and The SEED Foundation Scholarship? What other accomplishments have also contributed to your future success in college?

Please take the time to write and edit thoughtful essay responses that meet the above requirements. Students are strongly encouraged to have a SEED staff member review and provide feedback on their scholarship essays.

The SEED Foundation pmartin@seedfoundation.com 202-743-0518



accinAsia

ARE YOU IN HIGH SCHOOL? FAGER (I Н 2 HOME D, A IRI R ABROA

JOIN LEARNSERVE FELLOWS!

 LearnServe gave me a newfound perspective on how I approach social problems, and gave me the tools to find solutions.

HANNAH, LearnServe Fellow 2020

Click the flier to the right to apply online.

Students interested in being a LearnServe Fellow should see Dr. Bagley or Ms. Grant, ASAP. Applications are still being accepted.

FELLOWS PROGRAM

Tackle a social issue that makes you mad and create an innovative solution in your community while connecting with like-minded peers across the region! Gain an in-depth understanding of how to design and launch a social venture, combining business and changemaking skills to make an impact. All LearnServe Fellows can receive up to 50 community service hours upon completion of the program.

WHEN

- September March In-Person/hybrid weekly sessions
- Wednesdays, 2:30-4:30 or Thursdays, 4:30-6:30pET
- Location TBD (in downtown DC) **PROGRAM COST**


\$50 - \$1,250 sliding scale enroliment fee

Enrollment fee dependent on household

matter most.

REQUIREMENTS

with different perspectives, and determined to make a difference on the issues that





financial circumstances. Financial circumstances do not factor into application consideration or program

acceptance. HOW TO APPLY

Apply online at learnserve.org/fellows by Friday, September 1

OUR IMPACT



62% of students volunteer after LearnServe over half of them serving in leadership roles.

95% mention LearnServe on their college applications.

84% of alumni say LearnServe empowered

them to take action beyond our programs.

VISIT US

from our student alumni, visit <u>www.learn-serve.org</u> or contact our Office Manager Latoya Felder at latoya@learn-serve.org.

"It's hard for teenagers like us to get our thoughts out, because we're not taken seriously. It is great to have that chance through LearnServe."

LearnServe Fellow 2020



No prior experience necessary. LearnServe Fellows are curious GAME PLAN



YOUTH

A INVOLVEMENT

ATTENDANCE GUIDELINES

EARLY DISMISSALS AND PLANNED ABSENCES

In the event, a scholar needs to leave campus during the school week and will miss any part of the school programming (academic or student life), including Sunday check-in, families should send an email to attendance@seedschooldc.org. The email should include the following:

- 1. Scholar's name
- 2. Date(s) of absences
- 3. Date and time of pick-up and drop-off
- 4. Name of an adult who will pick up the scholar (proof of identification will be required)
- 5. If student is departing on their own, please indicate the mode of travel (Uber, Lyft, Metro, etc.)
- 6. Reason for absence/appointment

Please note:

All communication regarding absences must be submitted in written form by the parent/guardian/caregiver on file. SEED DC will not allow a scholar to leave campus without a prior written communication from the parent/guardian/caregiver on file.

Scholars must be signed out at the front desk in the lobby for early dismissal and signed in when returning to campus. All written communication should be sent to

attendance@seedschooldc.org and should include the time the student will depart and return, mode of transportation, and contact information for an adult authorized to pick the student up. This includes transportation via Metro, Uber, Lyft, or riding with other families.

Staff may be directed to conduct a follow-up phone call, to confirm details or ask clarifying questions. When a scholar returns to campus following a medical visit, a signed medical note from the medical facility must be presented to the receptionist stating the reason for the absence.

If a scholar needs to leave early on a Friday, families should send an email to <u>attendance@seedschooldc.org</u> no later than 8 p.m. on Thursday evening.

Student Life staff will be notified to have scholars bring their belongings from the residence halls in the morning to place in the academic building.

Please note that emails sent after 8 a.m. will not be honored, as the residence halls are closed from 8 a.m. until student life staff arrives for check-out, 4 p.m. There is no access to the residence halls before the regular check-out time.

If you still have to pick-up your scholar, you will have to return to pick up their belongings between 4 p.m. - 5 p.m.

Absent for three (3) or more days? Please contact the Attendance Coordinator at (202)248-7773 x5116.

STUDENT LIFE DEPARTMENT UPDATES & REMINDERS

- Parents are not permitted on campus during check-in.
- Students are only permitted to check-in with **ONE** duffle bag/suitcase, **ONE** backpack, and **ONE** grocery bag for snacks. Additional bags or items are not permitted.
- Students' snacks should be turned in to their Youth Development Educator (YDE) to be stored in the pantry, not in their dorm room.
- Students are not permitted to visit each others' dorm rooms.
- Students are not permitted to access the dormitory during the academic day for any reason.
- Students are not permitted to order outside food while on campus (with the exception of pre-approved special occasions and events).
- Parents and families are also not permitted to bring outside food to students.
- Students are not permitted to leave campus without permission or for nonemergencies for any reason.
- All students and guests are required to undergo bag and security checks.
- No weapons permitted, this includes the following: self-defense objects, knives, tasers, pepper spray, mace, ice breakers, rattail combs w/metal tips, etc.
- No Drugs Permitted (including OTC meds): Prescription medication must be turned in to the school nurse upon entry & must be accompanied by Medication Authorization Form signed by a doctor.
- **Item Drop-offs:** If you have items that you need to drop off to your scholar, please do so before 9 p.m. Security will contact the appropriate adult to pick it up for them or have your student to pick it up.





STAYING HEALTHY & SAFE

Dear SEED Community,

The SEED School continues to anchor our health and safety measures to current guidance from the Centers for Disease Control (CDC), DC Health, and the Office of the State Superintendent of Education (OSSE). SEED policies will continue to be reviewed or adjusted for School Year 2023-2024 to address shifts in public health guidance.

Currently, there is a nationwide increase in COVID cases, and it is important to continue to minimize the spread within the SEED community.

Please note the following:

Masking is currently optional at SEED DC.

COVID-19 vaccination is not required but continues to be encouraged.

Scholars/Staff should stay home when sick.

SEED will continue to test scholars/staff that present symptoms while on campus.

WELLNESS SUITE MEDICATION REQUIREMENTS

Please be reminded that that only parents/guardians/caregivers or authorized adults can bring medication to the Wellness Suite. Medication will not be accepted from students and students are not allowed to carry medication on their person, with the exception of an asthma inhaler.

In order for the school to administer prescription medication, a<u>medical authorization</u> form must be filled out by the doctor. Parents must also sign the form before school medical personnel can administer medication. Only creams, antibiotics, or medical equipment will be sent home on Fridays during checkout and that no student will be allowed to take medication home. Be sure to request for your pharmacist to divide the medication in two (2) bottles, one to keep at home and one to be left at school. Also we have over the counter medications here and all parents should fill out the form if their student needs to take any over the counter medications. All of the medical forms mentioned here can be found on the <u>health & wellness suite page</u> of the school website.

Click here to review the full *medication policy*.

Thank you,

The Wellness Team: Nrs. Colbert & Ms. Faison 202-248-3008 (phone) 202-318-8625 (fax)



PowerSchool Portal for Parents & Families

The SEED School of Washington, D.C. is proud to offer a tool that parents and family members may use to stay connected to their scholar and their school.

The PowerSchool Parent & Family Portal gives you real-time access to valuable information such as grades, assignment details, & messages from teachers.

Through the portal, view your scholar's:



ACADEMIC HISTORY



TEST RESULTS



ATTENDANCE





You can log in any time from any computer, tablet, or mobile phone.

GET ALERTS VIA:

Receive alerts about attendance, school events, & weather-related closures.

Turn over for more info on how to set up your Parent Portal,

Parent & Family Portal: Getting Started

How do I sign up for the Parent & Family Portal & set up my account? You must have a personal email address to sign up for a Parent & Family Portal account.

You can register for a free email account using Gmail, Outlook, Yahoo, or a similar service..

WHERE DO I START?

Visit https://seedschool.powerschool.com/public/

- Click "Create an account"
- Enter your first & last name and email address
- Create a password at least 6 characters
- Re-enter password
- Enter student's name (If you have multiple student's @ SEED, each will have their own access ID & password)

HAVE YOUR CONFIDENTIAL ID READY



- Enter Confidential ID (provided by school)
- Enter Access Password (provided by school)

• Select appropriate relationship to student Once completed, you will be taken to the login page of the Parent & Family Portal

DOWNLOAD THE MOBILE APP

- App Store or Play Store
- Enter district code: FQGN
- Click Continue
- Enter Confidential ID
- Enter Password
- · You're all set to go!

Still need help? Contact the registrar: ctyson@seedschooldc.org



